Specification of Thermoelectric Module

ТЕТС1-11908СН6

Description

The 119 couples, 40mm x 40mm size single module is made of selected high performance ingot and fabricated by our unique "soft" processes to achieve superior cooling/heating performance, is good for frequently cooling and heating applications. It is designed for superior cooling and heating up to $100 \,^{\circ}$ C applications. Beyond the standard below, we can design and manufacture the custom made module according to your special requirements.

Features

- No moving parts, no noise, and solid-state
- Compact structure, small in size, light in weight
- Environmental friendly
- RoHS compliant
- Precise temperature control
- Exceptionally reliable in quality, high performance

Performance Specification Sheet

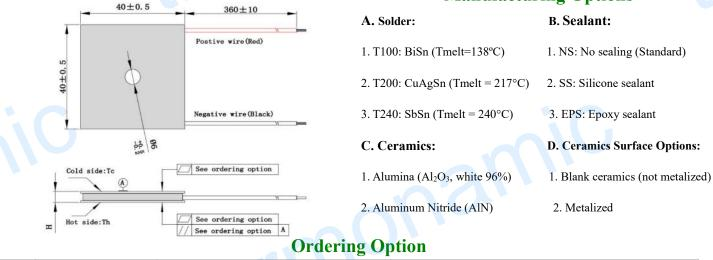
Application

- Food and beverage service refrigerator
- Portable cooler box for cars
- Liquid cooling
- Temperature stabilizer
- CPU cooler and scientific instrument
- Photonic and medical systems

Th (°C)	27	50	Hot side temperature at environment: dry air, N ₂
DT _{max} (°C)	70	79	Temperature Difference between cold and hot side of the module when cooling capacity is zero at cold side
U _{max} (Voltage)	15.0	16.1	Voltage applied to the module at DT _{max}
I _{max} (Amps)	8.2	8.2	DC current through the modules at DT _{max}
Q _{Cmax} (Watts)	76.9	84.1	Cooling capacity at cold side of the module under DT=0 °C
AC resistance (Ohms)	1.4	1.5	The module resistance is tested under AC
Tolerance (%)	± 10		For thermal and electricity parameters

Geometric Characteristics Dimensions in millimeters

Manufacturing Options



Suffix	Thickness H (mm)	Flatness/ Parallelism (mm)	Lead wire length(mm) Standard/Optional length	
TF	0:3.6± 0.1	0: 0.08/0.08	360±10/Specify	

Thermonamic Module

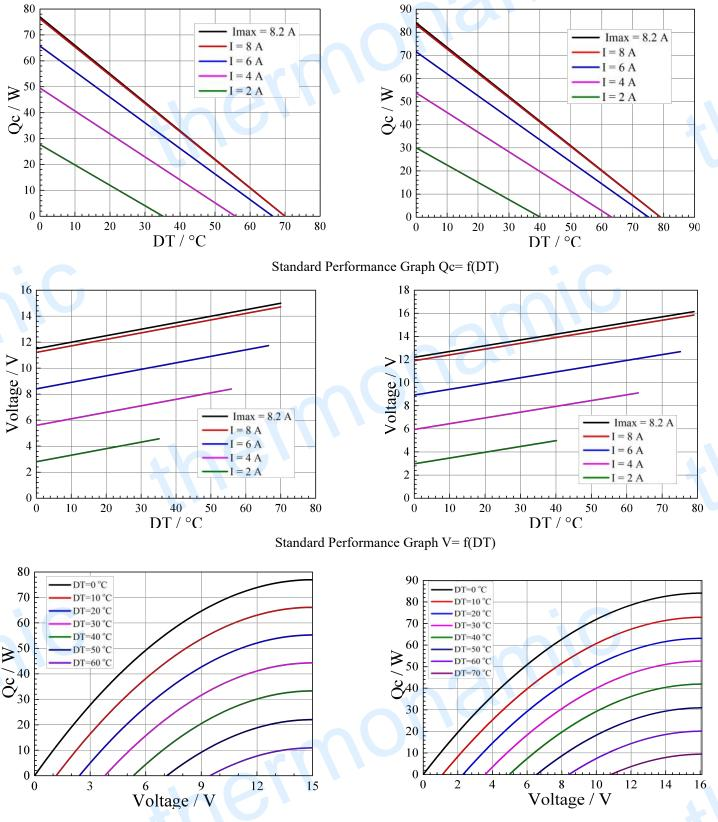
Operation Cautions

- Cold side of the module sticked on the object being cooled
- Hot side of the module mounted on a heat radiator
- Work under DC

Performance Curves at Th=27 °C

- Operation below I_{max} or V_{max}
- Operation or storage module below 100 °C

Performance Curves at Th=50 °C

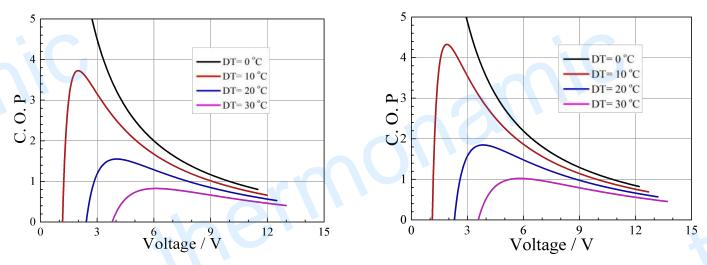


Standard Performance Graph Qc = f(V)

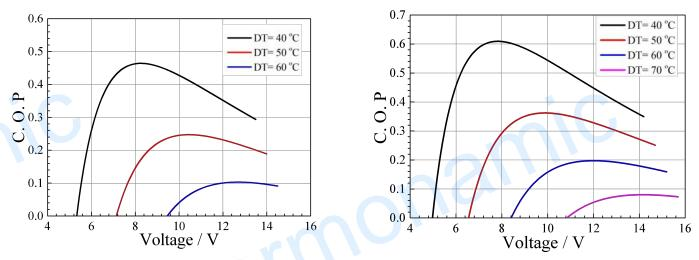
Creative technology with fine manufacturing processes provides you the reliable and quality products Tel: +86-791-88198288 Fax: +86-791-88198308 Email: info@thermonamic.com.cn Web Site: www.thermonamic.com

Performance Curves at Th=27 °C

Performance Curves at Th=50 °C



Standard Performance Graph COP = f(V) of DT ranged from 0 to 30 °C

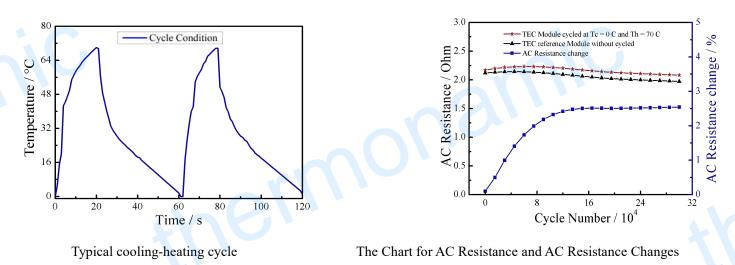


Standard Performance Graph COP = f(V) of DT ranged from 40 to 60/70 °C

Remark: The coefficient of performance (COP) is the cooling power Qc/Input power (V × I).

A typical 127 couples module is fabricated by the unique "soft" process and has demonstrated that it only has 2.5% degrading after 300,000 thermal cycling. The below graphic shows that in beginning 120,000 cycles, it degrade about 2.5%, and then go on stable with very tiny degrading in further 180,000 thermal cycles. It is derived out that the modules can go over million thermal cycles.

TEC Thermal Cycle Lifetime Test On TETC1-12706



Creative technology with fine manufacturing processes provides you the reliable and quality products Tel: +86-791-88198288 Fax: +86-791-88198308 Email: info@thermonamic.com.cn Web Site: www.thermonamic.com

vs Cycle Number

Creative technology with fine manufacturing processes provides you the reliable and quality products. Tel: +86-791-88198288 Fax: +86-791-88198308 Email: <u>info@thermonamic.com</u> Web Site: www.thermonamic.com

Tel: +86-592-5714012

Fax:+86-592-5714010

Email: info@thermonamic.com

http://thermonamic.com/