Specification of Thermoelectric Module

TETC1-19908

Description

The 199 couples, 40 mm \times 40 mm size single module which is made of our high performance ingot to achieve superior cooling performance and 74 °C or larger delta Tmax, is designed for superior cooling and heating applications. The module is able to run million thermal cycles in 70 °C temperature change range with less 3% degrading. Beyond the standard below, we can design and manufacture the custom made module according to your special requirements.

Features

- No moving parts, no noise, and solid-state
- Compact structure, small in size, light in weight
- Environmental friendly
- RoHS compliant
- Precise temperature control
- Exceptionally reliable in quality, high performance

Performance Specification Sheet

Application

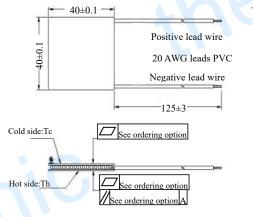
- Food and beverage service refrigerator
- Portable cooler box for cars
- Liquid cooling
- Temperature stabilizer
- CPU cooler and scientific instrument
- Photonic and medical systems

| Th(°C) | 27 | 50 | Hot side temperature at environment: dry air, N2 | |
|----------------------------|-------|-------|---|--|
| DT _{max} (°C) | 74 | 83 | Temperature Difference between cold and hot side of the module when cooling capacity is zero at cold side | |
| U _{max} (Voltage) | 26.3 | 28.3 | Voltage applied to the module at DT _{max} | |
| I _{max(} amps) | 8.8 | 8.8 | DC current through the modules at DT _{max} | |
| Q _{Cmax} (Watts) | 147.2 | 160.8 | Cooling capacity at cold side of the module under DT=0 °C | |
| AC resistance(ohms) | 2.25 | 2.4 | The module resistance is tested under AC | |
| Tolerance (%) | ± 10 | | For thermal and electricity parameters | |

3.6±0.1

Geometric Characteristics Dimensions in millimeters

Ordering Option



Manufacturing Options

| A. Solder: | B. Sealant: |
|---|-----------------------------------|
| 1. T100: BiSn (Tmelt=138°C) | 1. NS: No sealing (Standard) |
| 2. T200: CuAgSn (Tmelt = 217°C) | 2. SS: Silicone sealant |
| 3. T240: SbSn (Tmelt = 240°C) | 3. EPS: Epoxy sealant |
| C. Ceramics: | D. Ceramics Surface Options: |
| 1. Alumina (Al ₂ O ₃ , white 96%) | 1. Blank ceramics (not metalized) |
| | |

2. Aluminum Nitride (AlN)

Naming for the Module

2. Metalized

| | | | | TETC1-19908- X-X-X-X | |
|---------|-----------------|---------------------------|--|--------------------------------|--|
| Suffix | Thickness | Flatness/ | Lead wire length(mm) | T T T Ceramics | |
| | (mm) | Parallelism (mm) | Standard/Optional length | Flatness/ Parallelism | |
| TF | 0:3.6±0.1 | 0:0.08/0.08 | 125±3/Specify | Solder | |
| TF | 1:3.6±0.03 | 1:0.03/0.03 125±3/Specify | | TETC1-19908-T100-NS -TF01 -AIO | |
| Eg. TF0 | 1: Thickness 3. | 6±0.1(mm) and Flatne | T100: BiSn (Tmelt=138°C) NS: No sealing AlO: Alumina (Al2O3, white 96%) | | |

Creative technology with fine manufacturing processes provides you the reliable and quality products Tel: +86-791-88198288 Fax: +86-791-88198308 Email: <u>sales@thermonamic.com.cn</u> Web Site: www.thermonamic.com.cn

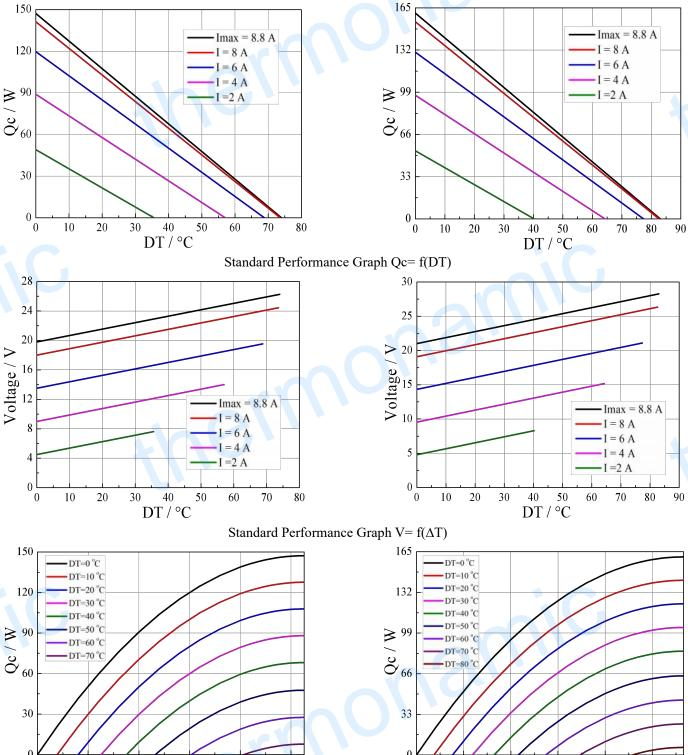
DT=50 °C $\overset{3}{\sim} \overset{99}{\overset{}{\circ}} \overset{39}{\overset{}{\circ}} \overset{66}{\overset{}{\circ}}$ DT=50 °C DT=60 °C DT=60 °C DT=70 °C DT=70 °C DT=80 °C 30 33 0 0 25 5 20 25 0 10 15 0 5 10 15 20 Voltage / V Voltage / V Standard Performance Graph Qc = f(V)

Creative technology with fine manufacturing processes provides you the reliable and quality products Tel: +86-791-88198288 Fax: +86-791-88198308 Email: sales@thermonamic.com.cn Web Site: www.thermonamic.com.cn

- **Operation Cautions**
- •Attach the cold side of module to the object to be cooled
- Attach the hot side of module to a heat radiator for heat dissipating

Performance Curves at Th=27 °C

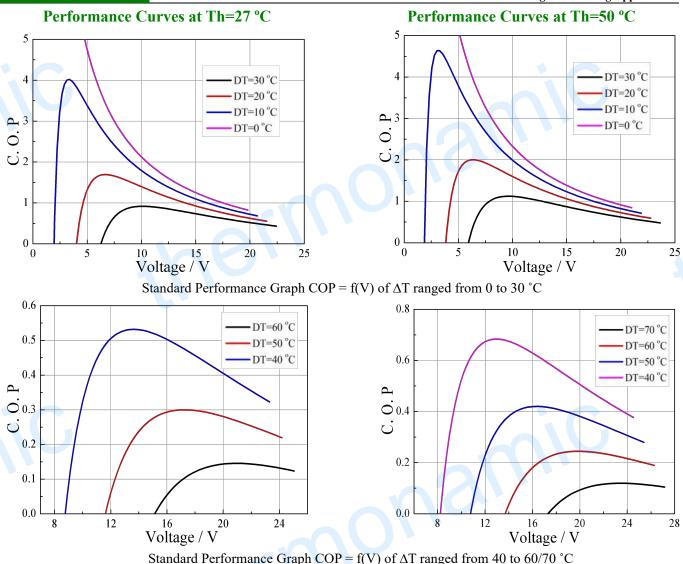
Performance Curve



• Operation below I_{max} or V_{max}

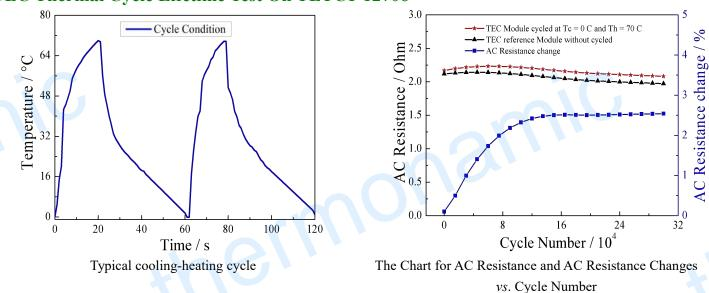
Performance Curves at Th=50 °C

- Work under DC
- High Performance and Highly Reliable Solution for Cooling and Heating Applications



Remark: The coefficient of performance (COP) is the cooling power Qc/Input power (V × I).

A typical 127 couples module is fabricated by the unique "soft" process and has demonstrated that it only has 2.5% degrading after 300,000 thermal cycling. The below graphic shows that in beginning 120,000 cycles, it degrade about 2.5%, and then go on stable with very tiny degrading in further 180,000 thermal cycles. It is derived out that the modules can go over million thermal cycles.



TEC Thermal Cycle Lifetime Test On TETC1-12706

Creative technology with fine manufacturing processes provides you the reliable and quality products Tel: +86-791-88198288 Fax: +86-791-88198308 Email: <u>sales@thermonamic.com.cn</u> Web Site: www.thermonamic.com.cn