## Specification of Thermoelectric Module TETC1-24106

### Description

The 241 couples, 55 mm  $\times$  55 mm size single module is made of selected high performance ingot and fabricated by our unique "soft" processes to achieve superior cooling/heating performance. All the dices and metallic parts are coated with a layer of thin film for anti-corrosion and oxidation in high temperature that ensure the module can work in high temperature for long life. The module is able to run over one hundred thousand thermal cycles in 70 °C temperature change range with less 3% degrading. It is good for the need of frequently cooling down and heating up applications. If higher operation or processing temperature is required, please specify, we can design and manufacture the custom made module.

#### Features

- No moving parts, no noise, and solid-state
- Compact structure, small in size, light in weight
- Environmental friendly
- RoHS compliant
- Precise temperature control
- Exceptionally reliable in quality, high performance

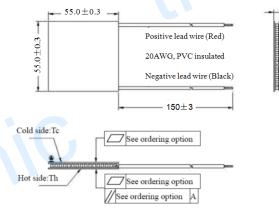
### **Performance Specification Sheet**

### Application

- Food and beverage service refrigerator
- Portable cooler box for cars
- Liquid cooling
- Temperature stabilizer
- CPU cooler and scientific instrument
- Photonic and medical systems

Th(°C)	25	50	Hot side temperature at environment: dry air, $N_2$
DT <sub>max</sub> (°C)	74	83	Temperature Difference between cold and hot side of the module when cooling capacity is zero at cold side
U <sub>max</sub> (Voltage)	30.9	33.4	Voltage applied to the module at DT <sub>max</sub>
I <sub>max(</sub> amps)	5.7	5.7	DC current through the modules at DT <sub>max</sub>
Q <sub>Cmax</sub> (Watts)	115.5	124.4	Cooling capacity at cold side of the module under DT=0 °C
AC resistance(ohms)	4.2	4.5	The module resistance is tested under AC
Tolerance (%)	± 10		For thermal and electricity parameters

### Geometric Characteristics Dimensions in millimeters



### **Manufacturing Options**

A. Solder:	B. Sealant:		
1. T100: BiSn (Tmelt=138°C)	1. NS: No sealing (Standard)		
2. T200: CuAgSn (Tmelt = 217°C)	2. SS: Silicone sealant		
3. T240: SbSn (Tmelt = 240°C)	3. EPS: Epoxy sealant		
C. Ceramics:	D. Ceramics Surface Options:		
1. Alumina (Al <sub>2</sub> O <sub>3</sub> , white 96%)	1. Blank ceramics (not metalized)		
2. Aluminum Nitride (AlN)	2. Metalized		

## Flatness/ Parallelism Option

Suffix	Thickness	Flatness/ Parallelism	Lead wire length(mm)	
	(mm)	(mm)	Standard/Optional length	
TF	0:4.35±0.1	0:0.1/0.1	150±3/Specify	
TF	1:4.35±0.05	1:0.05/0.05	150±3/Specify	

## **Operation Cautions**

- Cold side of the module sticked on the object being cooled
- Hot side of the module mounted on a heat radiator
- Work under DC

35

30

25

15

10

5

0

0

10

20

30

40

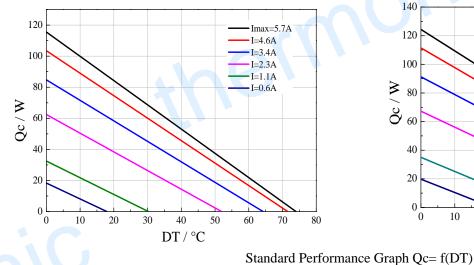
DT / °C

50

Voltage / V 20

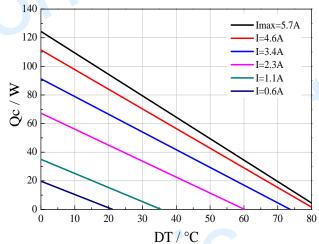
# **Performance** Curve

## Performance Curves at Th=25 °C

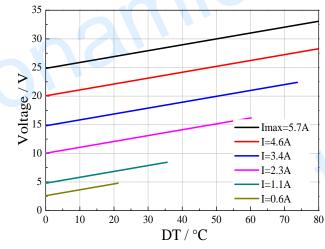


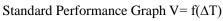
### • Operation below I<sub>max</sub> or V<sub>max</sub>

• Operation or storage module below 100 °C



# Performance Curves at Th=50 °C





Imax=5.7A

I=4.6A

I=3.4A

I=2.3A

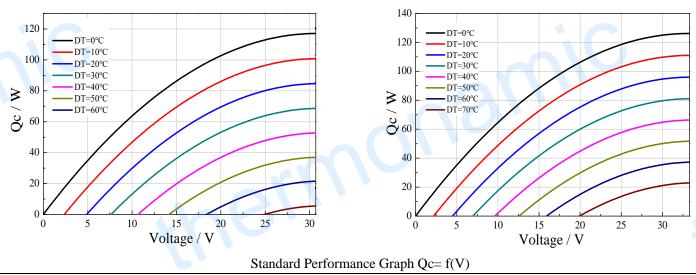
I=1.1A

I=0.6A

70

80

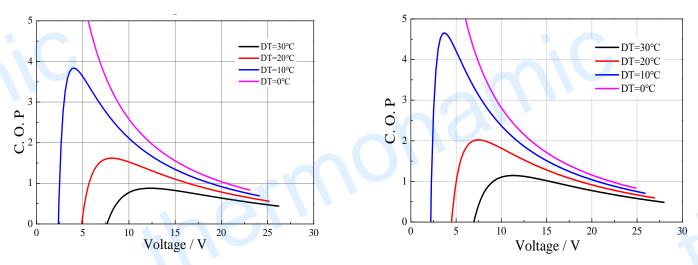
60



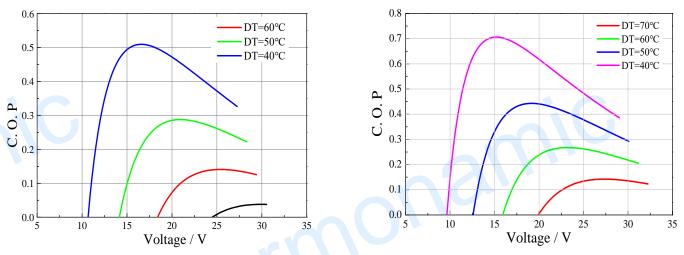
Creative technology with fine manufacturing processes provides you the reliable and quality products Tel: +86-791-88198288 Fax: +86-791-88198308 Email: info@thermonamic.com.cn Web Site: www.thermonamic.com

### **Performance Curves at Th=25 °C**

#### Performance Curves at Th=50 °C



Standard Performance Graph COP = f(V) of  $\Delta T$  ranged from 0 to 30 °C

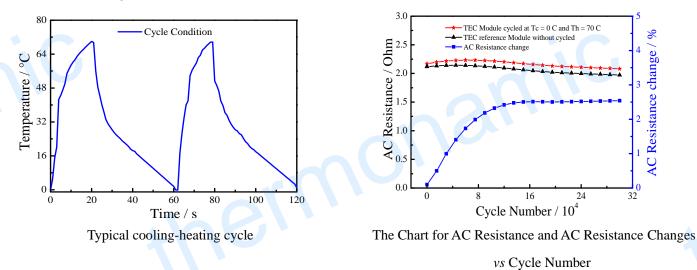


Standard Performance Graph COP = f(V) of  $\Delta T$  ranged from 40 to 60/70 °C

Remark: The coefficient of performance (COP) is the cooling power Qc/Input power (V × I).

A typical 127 couples module is fabricated by the unique "soft" process and has demonstrated that it only has 2.5% degrading after 300,000 thermal cycling. The below graphic shows that in beginning 120,000 cycles, it degrade about 2.5%, and then go on stable with very tiny degrading in further 180,000 thermal cycles. It is derived out that the modules can go over million thermal cycles.

**TEC Thermal Cycle Lifetime Test On TETC1-12706** 



Creative technology with fine manufacturing processes provides you the reliable and quality products Tel: +86-791-88198288 Fax: +86-791-88198308 Email: <u>info@thermonamic.com.cn</u> Web Site: www.thermonamic.com