Specification of Thermoelectric Module

TETS1-07239P-T200-AlO-M2-AC

Description

The 72 couples, 26/23mm x 14mm size single module is made of selected high performance ingot and fabricated by our unique "soft" processes to achieve superior cooling/heating performance, is good for frequently cooling and heating applications. It is designed for superior cooling and heating up to 200°C applications. All the dices and metallic parts are coated with a layer of thin film for anti-corrosion and oxidation in high temperature that ensure the module can work in high temperature for long life. The ceramic is metalized, you can solder this module to other metal parts.

Features

- No moving parts, no noise, and solid-state
- Compact structure, small in size, light in weight
- Environmental friendly
- RoHS compliant
- Precise temperature control
- Exceptionally reliable in quality, high performance

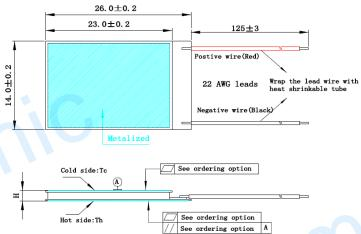
Application

- Food and beverage service refrigerator
- Portable cooler box for cars
- Liquid cooling
- Temperature stabilizer
- CPU cooler and scientific instrument
- Photonic and medical systems

Performance Specification Sheet

Th (°C)	27	50	Hot side temperature at environment: dry air, N ₂
DT _{max} (°C)	70	79	Temperature Difference between cold and hot side of the module when cooling capacity is zero at cold side
U _{max} (Voltage)	9.0	9.4	Voltage applied to the module at DT _{max}
I _{max} (Amps)	4.1	4.1	DC current through the modules at DT _{max}
Q _{Cmax} (Watts)	23.0	24.8	Cooling capacity at cold side of the module under DT=0 °C
AC resistance (Ohms)	1.67	1.80	The module resistance is tested under AC
Tolerance (%)	±10		For thermal and electricity parameters

Geometric Characteristics Dimensions in millimeters



Ordering Option

Manufacturing Options

A. Solder:

1. T200: CuSn (Tmelt=227 ℃)

B. Sealant:

1. NS: No sealing

C. Ceramics:

1. AlO: Al₂O₃, white 96%

D. Ceramics Surface Options:

1. Hot side ceramics: Cu metalized

2. Cold side ceramics: Cu metalized

E. Others:

1. AC: Anti- corrosion coating on pellets

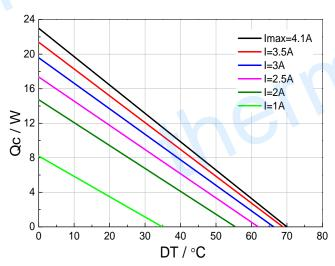
Suffix	Thickness H (mm)	Flatness/ Parallelism (mm)	Lead wire length(mm) Standard/Optional length
TF	0:3.4 ±0.10	0: 0.05 / 0.05	125 ±3/Specify

Operation Cautions

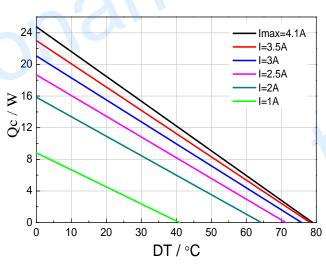
- Cold side of the module sticked on the object being cooled
- Hot side of the module mounted on a heat radiator
- Work under DC

- Operation below I_{max} or V_{max}
- Operation or storage module below 100 °C

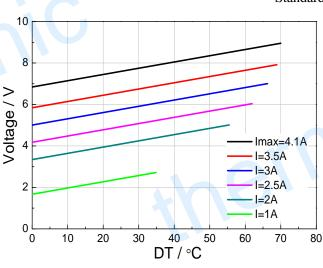
Performance Curves at Th=27 ℃

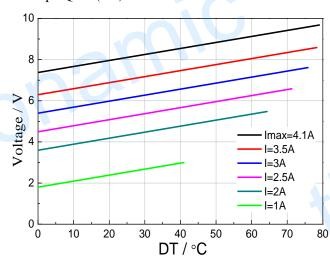


Performance Curves at Th=50 °C

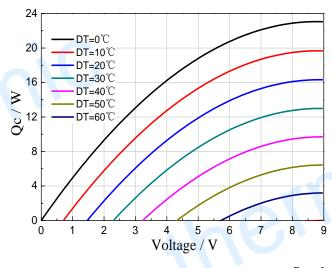


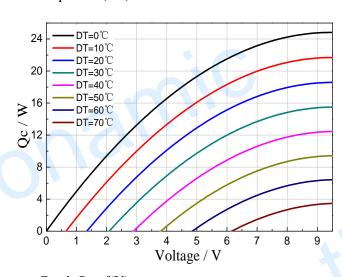
Standard Performance Graph Qc= f(DT)





Standard Performance Graph V = f(DT)

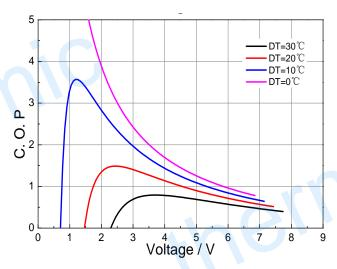


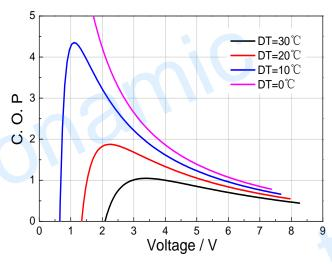


Standard Performance Graph Qc = f(V)

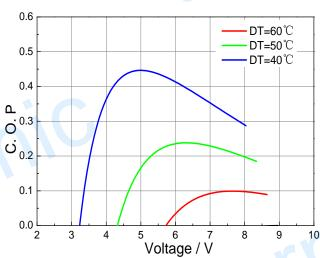


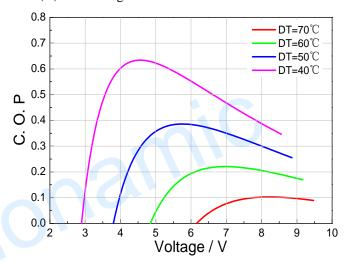
Performance Curves at Th=50 ℃





Standard Performance Graph COP = f(V) of DT ranged from 0 to 30 °C



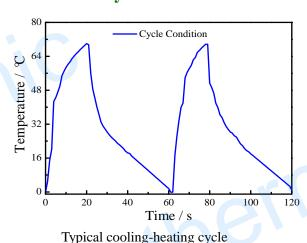


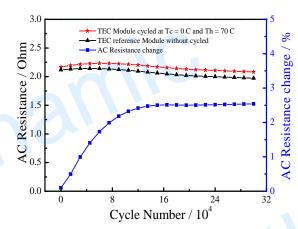
Standard Performance Graph COP = f(V) of DT ranged from 40 to 60/70 °C

Remark: The coefficient of performance (COP) is the cooling power Qc/Input power (V \times I).

A typical 127 couples module is fabricated by the unique "soft" process and has demonstrated that it only has 2.5% degrading after 300,000 thermal cycling. The below graphic shows that in beginning 120,000 cycles, it degrade about 2.5%, and then go on stable with very tiny degrading in further 180,000 thermal cycles. It is derived out that the modules can go over million thermal cycles.

TEC Thermal Cycle Lifetime Test On TETC1-12706





The Chart for AC Resistance and AC Resistance Changes

vs Cycle Number